

Scaling behavior of domain walls at the T=0ferromagnet to spin-glass transition

O. Melchert and A.K. Hartmann Institut für Physik, Universität Oldenburg, Germany



Ising spin glasses (ISGs)

Disordered model systems, governed by Edwards-Anderson Hamiltonian for Ising spins $\sigma_i = \pm 1$:

Here: "Gaussian-like" distributed bonds

$$P(J) = (1-\rho) \ e^{-J^2/2} / \sqrt{2\pi} \ + \ \rho \ \delta(J-1)$$

 $\rho = 0$: SG with Gaussian disorder $\rho = 1$: Ferromagnet

Ground states (GSs)

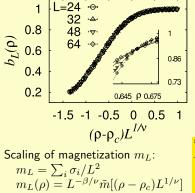
Spin configuration with minimal energy.

Alwavs:

Global spin flip connects GS pairs. Gaussian disorder \rightarrow unique GS pair.

Calculation of GSs:

In 2d with periodic boundary conditions (BCs) in one direction: solvable in polynomial time through mapping to minimum weight perfect matching problem [1].



and binder cumulant
$$b_L$$
 :
 $b_L = (3 - \langle m_L \rangle^4 / \langle m_L^2 \rangle^2)$

$$b_L(\rho) = \tilde{b}[(\rho - \rho_c)L^{1/\nu}]$$

Bibliography

[1] AKH and H. Rieger Optimization Algorithms in Physics (Wiley-VCH, 2001)

/2

- [2] OM and AKH Phys. Rev. B 76, 174411 (2007)
- [3] OM and AKH, in preparation

Domain walls (DWs)

Defined using two spin configurations:

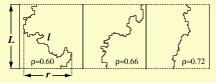
 $\sigma^{(1)}$: GS for periodic BCs $\sigma^{(2)}$: GS for anti periodic BCs

Comparison of spin configurations: DW separates regions of agreeing/disagreeing spin orientations.

DW energy: $\delta E = E^{(1)} - E^{(2)}$

Here: Determine DWs as shortest paths on dual of spin lattice [2]. \longrightarrow

Sample DWs for system size L = 64:



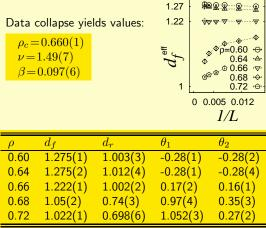
Schramm-Loewner evolutions

Schramm–Loewner evolutions (SLEs) [5]:

Stochastic differential equation driven by 1d Brownian motion.

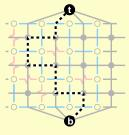
Describe continuum limit of random curves for 2d systems, applies e.g. to percolation, loop-erased random walks.

statistics of critical interfaces.



- [4] AKH and A.P. Young Phys. Rev. B 64, 180404 (2001)
- [5] J. Cardy Ann. Phys. (N.Y.) 318, 81 (2005)
- [6] C. Amoruso et. al. Phys. Rev. Lett. 97, 267202 (2006)

DW is shortest (t, b)-path on dual graph:



Here: undirected and negative edge weights \rightarrow more complicated than usual shortest path problems.

Results 3

Previous results at $\rho = 0$:

Excitation energy of DWs [4]:

$$\begin{aligned} \Delta E = \langle |\delta E| \rangle &\sim L^{\theta_1}, \ \theta_1 = -0.287(4) \\ \sigma(\delta E) = \sqrt{\langle \delta E^2 \rangle - \langle \delta E \rangle^2} \sim L^{\theta_2} \end{aligned}$$

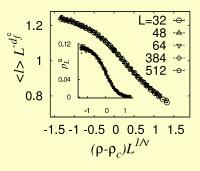
Scaling behavior of DWs [2]:

 $\langle \ell \rangle \sim L^{d_f}, \, d_f = 1.274(2)$ $\langle r \rangle \sim L^{d_r}, d_r = 1.008(11)$

DWs can be described by SLEs [6], possibility to relate exponents via

$d_f = 1 + 3/[4(3+\theta)]$

Does SLE scaling relation also hold for values $\rho > 0$?



DW length yields data collapse under the scaling assumption:

$$\langle \ell \rangle \sim L^{-d_f^c} \tilde{\ell}[(\rho - \rho_c) L^{1/\nu}],$$

$$d_f^c = 1.222(1)$$

How does this relate to the values of d_f ? Probability that DW roughness is O(L),

curves intersect at ρ_c : $p_L^{\rm s}(\rho) \sim \tilde{p}[(\rho - \rho_c)L^{1/\nu}]$

Spin glass phase up to ρ close to ρ_c :

Scaling behavior of DW energy and DW length consistent with scaling relation derived from SLE processes.