October 14, 2020

Meet the Postdoc!

University of Oldenburg

Online networking event

Molecular Basis of Sensory Biology DFG Graduiertenkolleg 1885 The concept behind the "Meet the Postdoc"-event was to create an opportunity for PhD students to get to know the postdocs of the Carl von Ossietzky University, in collaborating working groups from other universities, and former PhD students (now postdocs). At the core, were the ideas to:

learn about qualities and skills they have to get into this position; get acquainted with the person behind the academic position.

Idea 1. arose in order to create an event similar to a job fair, but from the academic point of view. It should show PhD students, by way of example, what may be useful traits and skills, should they want to stick to academic research. Additionally, the event would hand PhD students a small collection of expertise, should they need some help or input on specific topics.

Idea 2. sparked to resolve the assumption that one has to work 24/7 to stay in academia and "make it". To show the humane or private side of the postdocs. What keeps them sane? How do they unwind? Stress management is a skill everyone needs, but not everyone has.

Taking the best approaches to both sides, the RTG Orga Team comprised this one-day online event. During the event postdocs present where they come from and what brought them to where they are, from a professional, but also a personal side. Personal contact would be more ideal and more to the spirit of such an event. However, with pandemic regulations still in place, the event has to take place online, which gave us the possibility to invite externals and not break with the flow of the platform. We as the Orga team hope that postdocs, as well as PhD students enjoy and embrace this event wholeheartedly.

Stay safe and healthy, **The RTG Orga Team**



Metteo Spinelli



Leberent











Juisha KS



(rapte.

OLDENBURG



Majatho



melidou



Hender





Table of Contents

Meet the Postdoc!	6
Timetable	7
Meet the postdoc!	8
Helena Einzmann, Ecologist	9
Carlos Anton-Solanas, Physicist	10
Rabea Bartölke, Biochemist	11
Franziska Curdt, Physicist	
Patrick Dömer, Neurosurgery	13
Vita Solovyeva, Physicist	14
Julia Strahl, Marine Ecophysiologist	15
Stefan Dennenmoser, Ecologist	
Go Ashida, Computational Neuroscientist	
Dominik Heyers, Neuroanatomist	
Amarins N. Heeringa, Neuroscience	
Sebastian Rosmej, Physics	
Lisa Spiecker, Behavior & Ecology	
Jan-Class Dajka Computation & Genomics	
Malte Ahlers, Electrophysiologist	23
Dr. Lena Ebbers, Neurogenetics division	24
Julian Packheiser, Neurophysiology	
Dmitry Kobylkov, Neurobiologist	
Christian Puller, Neurobiologist	27
James McLaren, Modeller	28
Contact information of the ORGA Team	29

Meet the postdoc!

Short biographies of the postdocs which will present together with their contact information.

Timetable

		Session A https://meeting.uol.de/b/kri-ynq-ufi		Session B https://meeting.uol.de/b/kri-fy9-d2a			
9:00- 9:10	General welcome https://meeting.uol.de/b/kri-v59-nlj-tpm						
		Computation & G	Genomics	Neurobiology			
	9:15	Welcome to the sesssion					
9:15- 10:20	9:20	Genetic basis of adaptation/speciation (of fishes)	Stefan Dennenmoser	How to conduct cognitive experiments in animals: a training guideline	Julian Packheiser		
	9:35	Branching out: from coral reef specialist to marine interdisciplinary scientist	Jan Dajka	Number neurons in the chicken brain	Dmitry Kobylkov		
	9:50	(Academic) Life is Unpredictable	Go Ashida	How do migratory birds orient? A glimpse into a bird's brain during navigation	Dominik Heyers		
	10:05	Modelling migration routes based on geomagnetic and celestial orientation	James McLaren	Neurosurgery - A tale of peripheral nerves and stroke	Patrick Dömer		
10:20 - 10:40		Coffee break					
		Behaviour & E	cology	Vision & Hearing			
	10:40	Welcome to the session					
10:40 - 11:30	10:45	From fish to stem cells and back to fish - Investigating magnetic orientation in field and lab experiments	Lisa Spiecker	Diversity of retinal circuitry and output signals - what does the eye tell the brain?	Christian Puller		
	11:00	Epiphytes in a changing world	Helena Einzmann	Finding magnetosensory information in retinal ganglion cell responses of birds	Malte Ahlers		
	11:15	Phenotypic plasticity in marine model organisms.	Julia Strahl	Working my way upstream the auditory pathway.	Amarins Nieske Heeringa		
11:30 - 12:30	Lunch break						

		Session A https://meeting.uol.de/b/kri-ynq-ufi		Session B https://meeting.uol.de/b/kri-fy9-d2a				
11:30 - 12:30		Lunch break						
12:30 - 13:35		Neurogenetics & Biochemistry		Physics & Microscopy				
	12:30	Welcome to the session						
	12:35	Investigating auditory dysfunction on the level of the brainstem.	Lena Ebbers	How to generate and control photons (quantum light)	Carlos Antón Solanas			
	12:50	Back to basics: From basic to translational research and back again	Rabea Bartölke	Billiard systems with moving walls	Sebastian Rosmej			
	13:05			Electron microscopy core facility at UOL and new possibility of liquid TEM	Vita Solovyeva			
	13:20			Advance microscopy methods to tackle biological questions.	Franziska Curdt			
13:40	Closing remarks							

*please find links and passwords to enter the sessions below in the orange box

Important links

Welcome - main room:

https://meeting.uol.de/b/kri-v59-nlj-tpm

Password: 488025

Session A:

https://meeting.uol.de/b/kri-ynq-ufi Password: 495547

Session B:

https://meeting.uol.de/b/kri-fy9-d2a Password: 846552

Helena Einzmann, Ecologist

Postdoc, Functional Ecology Lab Carl-von-Ossietzky University Oldenburg



Main research question:

How dangerous can wind be to epiphytes? Helena.Einzmann@uol.de Office: W4 0-049 Phone: 0441 798-3315 https://uol.de/fun-eco

Biology studies at Carl von Ossietzky University Oct **2010 Master of Science Biology** – Thesis: Investigation of epiphyte communities of deciduous and evergreen trees in a tropical lowland forest.

2011-2016 Doctorate studies and teaching at Carl von Ossietzky University.

Jul 2016 Thesis defence: Epiphytes in human-modified landscapes.

Techniques used in my research: Tree climbing, wind/water tunnel experiments, statistics with R, plant identification, tensile strength testing



Bromeliad subjected to water current simulating wind pressure. Can hurricane winds dislodge it?

Carlos Anton-Solanas, Physicist

Postdoc, Institute of Physics, Carl-von-Ossietzky University Oldenburg



carlos.anton-solanas@uol.de

Skype: carlos.anton.solanas

BSc Physics (05-10) Univ. Autónoma Madrid (UAM)

Master (10-11) Dep. of Physics of Materials, UAM


PhD on Physics (11-15) Dep. of Physics of Materials, UAM

PostDoc 1 (15-19) Centre of Nanoscience and Nanotechnology, CNRS (France)

PostDoc 2 (19-20, 7 months) Technische Physik, University of Würzburg (Germany)

PostDoc 3 (from July 20) Institute of Physics, Univ. of Oldenburg

Techniques used in my research: Cryogenics, lasers, spectroscopy, interferometry, photo-detectors, photon-correlation, molecular-beam epitaxy, etc.



Main research question:

How to generate and control photons (quantum light)?

Rabea Bartölke, Biochemist

Postdoc, Animal Navigation, Carl-von-Ossietzky University Oldenburg rabea.bartoelke@uol.de 0441-798-3180 UOL, IBU: W8-0-005

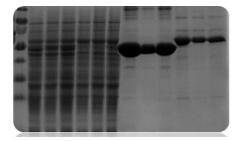


After my **PhD** in Osnabrueck, I received a DFG Research **Fellowship** grant and spent 3 years at the Cancer Research Center of Toulouse in France, before joining the lab of Henrik Mouritsen here in Oldenburg.

Techniques used in my research: Protein expression & purification; cloning; cell culture; microscopy, Protein-protein interaction studies, Western Blots ...

Main research question:

How does the magnetic sense of migratory birds work on a molecular level?



On this SDS gel, I'm testing the expression of two proteins in insect cells. Being able to express and purify proteins is essential to studying them.

Franziska Curdt, Physicist

Postdoc in Magnetic Imaging, AG Winklhofer, Carl-von-Ossietzky University Oldenburg



franziska.curdt@uol.de https://de.linkedin.com/ in/franziska-curdt-62298516

Undergraduate studies in physics at University Kiel Graduated in physics at University Freiburg. PhD in advanced microscopy methods at DKFZ Heidelberg Master in Marine Environmental Science

Certified Research Diver

Techniques used in my research: Optical detected magnetic resonance

Main research question:

Where are the sensory structures in magnetoreception located in vertebrates and can we image them with magnetooptics?



Working on an optical microscope setup.

Patrick Dömer, Neurosurgery

PostDoc, Neurosurgery (Woitzik Lab),

Carl-von-Ossietzky University Oldenburg Faculty VI - Medicine and Health Sciences W4-1-177 0441 798 3202

patrickdoemer@uol.de

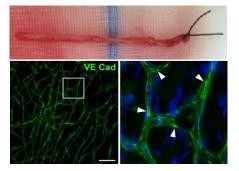


2013 – 2016: **Master of Science** Biology, University of Oldenburg 2016 – 2019: **PhD student**, University of Oldenburg Since 2020: **PostDoc**, Neurosurgery (Woitzik Lab) University of Oldenburg

Techniques used in my research: immunhistochemisty, biochemistry, electron microscopy, cell culture, experimental surgery, electrophysiology, high-resolution ultrasound, laser speckle imaging

Main research questions:

What are the molecular and cellular mechanisms of peripheral nerve regeneration following traumatic nerve lesions? What are the physiological effects of cortical spreading depolarizations in cerebral ischemia?



Human nerve (A) derived endothelial cells form an capillary network (B) which provides axonal guidance for regenerating axons following peripheral nerve injury.

Vita Solovyeva, Physicist

Ultrafast Nanoscale Dynamics group

Carl-von-Ossietzky University Oldenburg UOL, Faculty 5, Institute of Physics W1A 1-102 (every day) Vita.solovyeva @uol.de Phone: 3547 www.linkedin.com/in/vitasolovyeva



Bachelor and Master Degrees in Solid state physics 2004 and 2006
Graduate stay at Danish Technical University 2007
PhD in physics Goethe University, Frankfurt, Germany 2011
Postdoc 1 in USA 2011-2012
Postdoc 2 in Denmark 2013-2015
Microscope facility head in Denmark 2016-2019

Techniques used in my research:

Confocal and two photon microscopy, SHG, CARS, widefield microscopy etc.; Transmission and scanning electron microscopy, focused ion beam; AFM

Main research question:

Liquid cell transmission electron microscopy measurements for the project study of ion-transport mechanism in hexacyanometallates.



Jannik Schnier, Wilko H. Ahlrichs, Alexander Gruhl, Christian Schulbert, Sebastian Teichert and Alexander Kieneke. Zoomorphology(2019) 138:443–462

Julia Strahl, Marine Ecophysiologist

Postdoc, Animal Biodiversity and Evolutionary Biology,

HIFMB & Carl-von-Ossietzky University Oldenburg



Main research question:

Can marine invertebrates acclimatise to future environmental conditions? julia.strahl@hifmb.de julia.strahl@uol.de

+49 (0441) 798 – 3576 +49(471)4831-2560

Twitter@HIFMB_OL

2002-2006 Studies & **diploma** thesis, University of Bremen

2007-2011 **PhD**, Alfred Wegener Institute, Bremerhaven

2011-2015 **Postdoc**, Australian Institute of Marine Science, Townsville, Australia

Since 2016 **Postdoctoral** researcher at the Helmholtz Institute for Functional Marine Biodiversity (HIFMB) & University of Oldenburg

Techniques used in my research: Aquarium and field-based experiments; Investigation of behaviour, growth, age; physiological and biochemical assays



Live coral branch in incubation chamber (left) and hydroid clone (right).

Stefan Dennenmoser, Ecologist

Postdoc, Ecological Genomics,

Carl-von-Ossietzky University Oldenburg

stefan.dennenmoser@uol.de AG Ökologische Genomik IBU, Carl von Ossietzky Universität Oldenburg Carl von Ossietzky-Str. 9-11, 26111 Oldenburg



Diploma, Marine Biology, Kiel 2005

PhD, Evolutionary Biology, Calgary 2009-2013

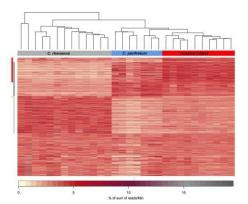
PostDoc, Evolutionary Genetics, MPI Plön 2014-2016

PostDoc, Evolutionary Genetics, Oldenburg 2016-2019

PostDoc, Evolutionary Genetics, Oldenburg 2019-2021

Techniques used in my research:

Nowadays mostly genome sequencing and bioinformatic analyses



"Jumping genes" show increased copy numbers in a hybrid fish species- but their evolutionary causes and consequences remain a puzzle.

Main research question:

Genetic basis of adaptation/ speciation (of fishes); Genome evolution; Opportunistically: Crustacean reproductive biology/sexual selection

Go Ashida, Computational Neuroscientist

Postdoc, Department of Neuroscience, Carl-von-Ossietzky University Oldenburg



go.ashida@uol.de

2002 -2005: **PhD** Student at School of Informatics, Kyoto University (Japan) 2005 -2007: **Researcher** at School of Medicine, Kyoto University (Japan)

2007 -2013: **Postdoc** at Department of Biology, University of Maryland (USA)

2013 -Now: **Postdoc** at Department of Neuroscience, UOL (Germany).

Techniques used in my research:

Mathematical modeling, computer simulations, analysis of physiological data

Main research question:

How is acoustic information processed and represented in the auditory system? How can we simulate the physiological functions of auditory neurons?





I study the mechanisms of neuronal information processing in the auditory system.

Dominik Heyers, Neuroanatomist

Senior Researcher, Neurosensorics, Carl-von-Ossietzky University Oldenburg



Main research question:

 How do find migratory birds their way?
 What are the neuronal correlates underlying avian magnetoreception?

dominik.heyers@uol.de

https://uol.de/ibu/neurosensorik/m embers/dr-dominik-heyers-postdoc

since 2015: **Senior Researcher**, Institute of Biology and Environmental Sciences, University Oldenburg, Germany, AG Neurosensorics (Group leader: Prof. Dr. H. Mouritsen)

2004-2014: **Postdoc** at Department of Biology, University Oldenburg, Germany, AG Neurosensorics (Group leader: Prof. Dr. H. Mouritsen).

1999-2003: **Ph.D.** "Role of cadherins in development of the vertebrate nervous system"; Inst. of Anatomy, University Medical School Essen, Germany, AG Prof. Dr. Dr. C. Redies.

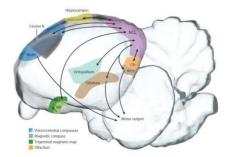
1998: Biology **diploma** "Distribution of FMRF-amide in the metathoracic ganglia of the cricket (Acheta domesticus)", Inst. of Zoology, Johann-Wolfgang-Goethe- Universität Frankfurt/Main, Germany, AG Prof. Dr. W. Gnatzy.

Techniques used in my research:

Neuroanatomy, Neurosurgery, Neuronal Tract Tracing, Histology, Behavioural Experiments, Brain Activation Pattern Analyses

Hobbies and interests:

Arts, Visual aesthetics, Cycling, Watching my son grow up!



Brain pathways putatively involved in navigation in birds (taken from Mouritsen, Heyers, Güntürkün; Annual Review of

Amarins N. Heeringa,

Neuroscience Postdoc, AG Köppl, Dept. of Neuroscience,

Carl-von-Ossietzky University Oldenburg

amarins.nieske.heeringa@uol.de uol.de/en/cochlea Research gate: Amarins_Heeringa



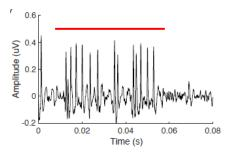
I did my **PhD** at the University of Groningen (NL), studying behavioural and neurophysiological changes following noise exposure. Then I was a **postdoc** at the University of Michigan (USA) for two years, where I looked at multisensory integration in the auditory brainstem. I started my **current position** at the University of Oldenburg in 2017. I have two children, who are two and three years old.

Techniques used in my research:

Single-unit neurophysiology, histology

Main research question:

How does cochlear aging affect auditory nerve functioning?



Here, I am showing neuronal activity recorded from an auditory nerve fibre of a gerbil, while a tone burst was being played over an in-ear speaker (red bar = duration tone).

Sebastian Rosmej, Physics

Postdoc, Physics,

Carl-von-Ossietzky University Oldenburg Sebastian.rosmej@uol.de 0441-798-3619 UOL, IBU: W2-2-275



PhD student (10/14-04/18) and **PostDoc** (05/18-09/18) at the Uni Rostock (Quantum Theory & Many-Particle Systems);

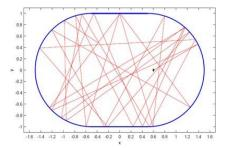
PostDoc (since 10/18) at the Uni Oldenburg (Stat istical Physics)

Techniques used in my research:

Analytical (pen and paper) and numerical methods (Matlab, Mathematica)

Main research question:

What are the differences between quantum work in regular and classical chaotic systems?



Typical trajectory in a Bunimovich billiard (chaotic system)

Lisa Spiecker, Behavior & Ecology

Postdoc, Animal Biodiversity and Evolutionary Biology

Carl-von-Ossietzky University Oldenburg



Main research question:

Do coral reef fish imprint on magnetic cues of their natal environment?
What is the detection threshold of fish to changes in magnetic field strength?
Do juvenile fish respond to magnetic displacement in the wild? lisa.spielisa.spiecker@uol.de + 49 441 798 3367 FK V, IBU, room W4-2-247 https://www.researchgate.net/ profile/Lisa_Spiecker

Bachelor: WG Animal Physiology, Institute of Zoology, JGU Mainz

Master: WG Structural Biology, Institute of Zoology, JGU Mainz

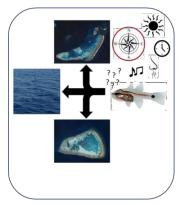
PhD: WG Cell and Redox Signaling, Department of Pharmacology, University Medical Center Mainz

Postdoc: WG Neurophysiology, Division of Physiology, Medical University Innsbruck, AT

Postdoc (currently): WG Animal Biodiversity & Evolutionary Biology, CvO University Oldb.

Techniques used in my research:

Behavioral experiments (in the field and in the lab)



Magnetic orientation in (coral reef) fish

Jan-Class Dajka Computation & Genomics

Postdoc, Marine Ecologist, Helmholz Institute for Functional Marine Biodevrsity

Carl-von-Ossietzky University Oldenburg jan-claas.dajka@hifmb.de https://www.researchgate.net/pro file/Jan_Claas_Dajka https://scholar.google.se/citations ?user=wnA-pxgAAAAJ&hl=en



Bachelor of Science: Marine Biology at James Cook University Townsville, Australia

Master of Science: Marine Biology at University of Bremen, Germany

PhD: Environmental Science at Lancaster Environment Centre, United Kingdom

Techniques used in my research:

Statistics: Structural equation modelling, Diffusion maps, many more to come

Main research question:

How changes in marine biodiversity are affecting nature's contribution to people.



Conducting fish video surveys on a coral reef in the Gulf of Thailand.

Malte Ahlers, Electrophysiologist

Postdoc, Visual Neuroscience Lab,

Carl-von-Ossietzky University Oldenburg



m.ahlers@uol.de UOL, IBU: W4-1-184 www.malteahlers.de


Dipl. Biol., Uni Oldenburg, 2006
Hard-/ Software Developer (self-employed)
PhD, Uni Oldenburg, 2016
PostDoc, Uni Oldenburg, since 2017

Techniques used in my research: Multielectrode recordings,

electronic + mechanical design, programming

Main research question:

How is visual (currently also: geomagnetic) information encoded in retinal ganglion cell responses?



Multielectrode setup with magnetic stimulation system

Lena Ebbers, Neurogenetics division

Neurogenetics Lab

Carl-von-Ossietzky University Oldenburg



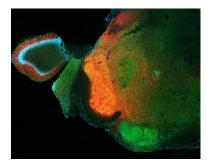
Department of Neuroscience Neurogenetics Office: W4-2-207 E-Mail: lena.ebbers@uol.de Phone: 2937

2007 – 2010: **Bachelor** studies (Biology) University of Göttingen 2010 – 2012: **Master** studies (Biology) University of Oldenburg 2012 – 2016: **PhD** student (Neurogenetics) University of Oldenburg Since 2016: **PostDoc** in Neurogenetics

Techniques used in my research: Morphometric analyses, immunohistochemistry, quantitative PCR

Main research question:

How do malformations and dysfunction of the auditory brainstem translate into auditory processing disorders?



Excitatory (green) and inhibitory (red) synaptic connections in the auditory brainstem.

Julian Packheiser, Neurophysiology

Postdoc, Biopsychology lab, Ruhr Uni Bochum Julian.packheiser@rub.de Twiter: @j_packheiser



I studied Cognitive Science at the Ruhr Uni Bochum. I was very enthusiastic about interdisciplinary work between Psychology and Neuroscience, so I started a PhD in animal cognition and learning. I am still employed in my PhD host lab.

Techniques used in my research: Behavior, Single-Univ Recordings, EEG

Main research question:

I want to understand the neural basis of navigation, learning and social behavior in animals and humans.



The image shows pigeons in which I study learning mechanisms and navigation as well as hugs and kisses, my second line of research in humans.

Dmitry Kobylkov, Neurobiologist

Postdoc, Vallortigara Lab, Uni Trento (Italy) dmitry.kobylkov @unitn.it m.kobylkov @gmail.com https://www.facebook.com/dmi try.kobylkov/ https://www.researchgate.net/ profile/Dmitry_Kobylkov2



2011 – **bachelor** in biology (St. Petersburg State Uni, Russia)

2013 – **master** in biology (St. Petersburg State Uni, Russia) + semester at the Humboldat Uni (Germany)

2009-2014 – work at the Biological Station "Rybachy" (Russia)

2015-2020 – **PhD** at the Uni Oldenburg (Germany)

2020-current – **postdoc** at the Uni Trento (Italy)

Techniques used in my research:

In vivo electrophysiology, behavioural experiments, histology



Neurobiological basis of number sense



Neuronal basis of numerical abilities in chicken

Christian Puller, Neurobiologist

Postdoc, Visual Neuroscience Lab,

Carl-von-Ossietzky University Oldenburg



Visual Neuroscience Lab, Dept. of Neuroscience, FkVI School of Medicine and Health Sciences, UOL

uol.de/retina twitter.com/ChristianPuller

2004-2010: **Diploma, PhD, postdoc** at the Max Planck Institute for Brain Research in Frankfurt/Main

2010-2015: **Postdoc** at the University of Washington, Seattle, USA


2015-today: Research scientist, UOL

Techniques used in my research:

Microscopy, Multi-electrode array recordings

Main research question:

What does the eye tell the brain?



Immunolabeled ganglion cells and axons (green, red) after MEA recording (array electrodes in grey)

James McLaren, Modeller

Postdoc, Mathematical Modelling,

Carl-von-Ossietzky University Oldenburg



Main research question:

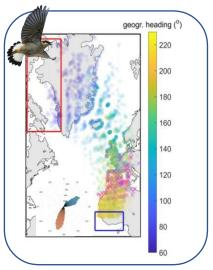
How does the magnetic sense of migratory birds work on a molecular level? james.mclaren@uol.de

B.Sc. in Mathematics,M.Sc. in Physical Oceanography,PhD focused on optimal bird migration strategies.

Interested in predicting and diagnosing adaptive decisions of migrating birds, especially orientation and navigation.

Techniques used in my research: I combine computational and mathematical techniques (optimality, individual-based modelling, and machine-learning).

Also, a professional cellist and semiprofessional procrastinator.





universität | oldenburg



Contact information of the ORGA Team

Bo Leberecht, PhD student bo.leberecht@uol.de Matteo Spinelli, PhD student matteo.spinelli@uol.de Domna Zourelidou, PhD student domna.zourelidou@uol.de Katrin Haase, PhD student katrin.haase@uol.de manisha.kumari.shahu1@uol.de Malien Laurien, PhD student malien.laurien@uol.de Maja Hanic, PhD student maja.hanic@uol.de Ali Jason Saleh, PhD student ali.jason.saleh@uol.de Shambhavi Apte, PhD student shambhavi.rajendra.apte@uol.de Dr. Kristin Tietje kristin.tietje@uol.de Anne Depping anne.depping@uol.de

"If I have seen further it is by standing on the shoulders of Giants."

Isaac Newton, 1675.

Carl von Ossietzky Universität Oldenburg

RTG Orga Team

Ammerländer Heerstr. 114-118 Oldenburg, 26129

Telefon: +49 441 798-0 Telefax: +49 441 798-3000

Internet: www.uol.de